## FRIGIDAIRE



# **Home Comfort**

FFTH1022Q2



### Signature Features

## **Effortless™ Temperature** Control

Our air conditioners maintain the preset room temperature, so you will remain comfortable at all times.

# Programmable 24-Hour On/Off Timer

With the 24-Hour On/Off Timer, you can ensure your home will be cool and comfortable when you want it to be without having to worry about running up your utility bills. The built-in timer allows you to preset the unit to turn on and off in half-hour increments.

### **Energy Saver Mode**

Reduce your utility bills in this mode. It cools similarly to central air, with the unit turning on and off at different intervals to ensure the room temperature stays at the set temperature.

#### **Multi-Speed Fan**

Features three different fan speeds, for more cooling flexibility.

# Through-The-Wall Air Conditioner/Heater

#### **Product Dimensions**

Height	14-1/2"
Width	24"
Depth	20-1/2"

#### More Easy-To-Use Features

#### **Supplemental Heating Option**

With our supplemental heating capability, you can be comfortable regardless of the temperature outside — you have both heating and cooling solutions!

#### Sleep Mode

With Sleep Mode, the temperature gradually increases a few degrees over the evening, saving energy and creating a comfortable environment during the evening hours.

#### **Remote Control**

Offers you the flexibility to control the temperature and fan speed from anywhere in the room.

#### Effortless™ Clean Filter

Our antibacterial filter reduces bacteria, room odors and other airborne particles for a healthier, more comfortable environment.

#### Power Cord

Comes with an extra long threeprong cord — makes extension cords unnecessary.

#### Effortless™ Restart

Automatically resumes operating at its previous settings when power is restored to your unit.

#### Clean Filter Alert

Alert notifies you when your filter needs to be cleaned so you don't have to keep track of it yourself.

#### Ready-Select® Controls

Easily select options with the touch of a button.

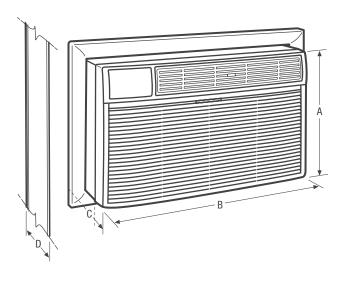
Performance	BTUs
Cool	10,000/9,800
Heat	10,600/8,600

### FRIGIDAIRE.

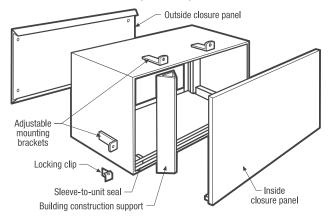
Performance	
BTU (Cool)	10,000/9,800
BTU (Heat)	10,600/8,600
Dehumidification (Pints/Hour)	2.8
Cool Area (Up To Sq. Ft.)	450
Energy Efficiency Ratio	9.0
Electrical	
Volts	230/208
Amps (Cool)	5.0/5.4
Amps (Heat)	15.0/13.5
Watts (Cool)	1,060/1,045
Watts (Heat)	3,450/2,800
Length of Power Cord (Min./Max.)	5.5'/6'
Plug Type (NEMA)	LCDI (6-20P)
Features	
Electronic Controls	Ready-Select® Controls
Fan Speeds (Cool/Fan/Heat)	3/3/3
Low Voltage Start-Up	Yes
Auto Cool Function	Yes
Energy Saver Mode	Yes
Sleep Mode	Yes
Filter Check	Yes
24-Hour On/Off Timer	Yes
Clean Air Ionizer	
Remote Control	Full-Function with Heat
Air CFM (High/Med/Low)	292/267/243
Air Direction Control	4-Way
Fresh Air/Exhaust Vent/Closed	No/No/Yes
Filter Type	Antibacterial Mesh
Filter Access	Slide-Out
Slide-Out Chassis	
Warranty <sup>1</sup>	Yes
Optional Accessories	
Through-The-Wall 18" Sleeve Kit	PN# EA108T
Trim Kit (for larger existing sleeve)	PN# EA120T
Architectural-Style Exterior Louvered Grille	PN# EA109T
Certifications	
Performance	AHAM
Specifications	
Refrigerant	R410a
Shipping Weight (Approx.)	83 Lbs.







## Through-The-Wall 18" Sleeve Kit (PN# EA108T)



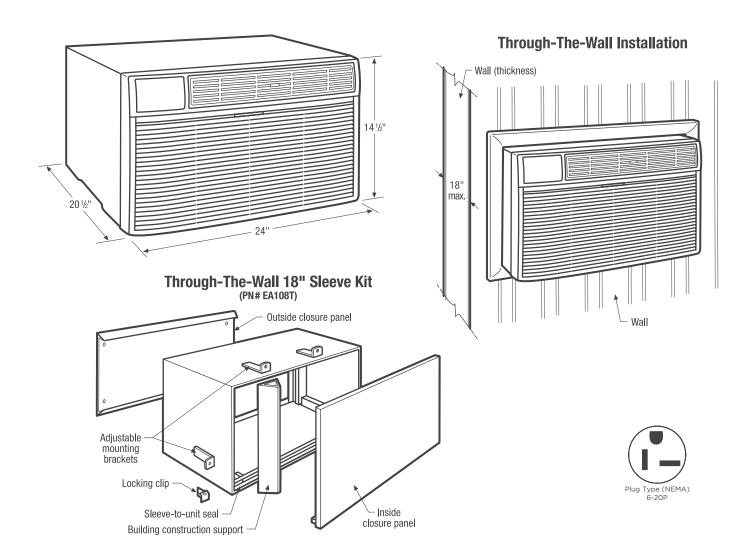
NOTE: For planning purposes only. Always consult local and national electric codes.
Refer to Product Installation Guide for detailed installation instructions on the web at frigidaire.com.



Product Dimensions	
A-Height	14-1/2"
B-Width	24"
C-Depth	20-1/2"
D - Max. Wall Thickness	18"

Sleeve Cutout Dimensions	
Height	15-5/8"
Width	25-15/16"

Accessories information available on the web at **frigidaire.com** 



#### **Home Comfort Specifications**

- Product Shipping Weight (approx.) 83 Lbs.
- Single phase 3-wire cable, 230/208 Volt, 60 Hertz AC only electrical supply with ground required on separate circuit fused on both sides of line.
- Amps @ 230/208 Volts = (Cool) 5.0/5.4 Amps / (Heat) 15.0/13.5 Amps
- Recommended Circuit Breaker 20 Amps
- Unit equipped with 230/208V 3-wire power supply cord, NEMA plug type 6-20P, approximately 72" long.
- Unit's increased performance characteristics result from two rear intakes. For unit to operate at maximum efficiency, carefully follow complete, detailed new or replacement installation instructions provided in Product Installation Guide on web.
- Unit requires rearward slope when installation is complete, to allow condensate to drain from rear of sleeve.

#### **New Installation**

- For new installation, Frigidaire® Through-The-Wall 18" Sleeve Kit PN# EA108T available. Recommended for proper installation.
- Through-the-wall installation requires 18" maximum wall thickness.
- For energy-saving purposes, install unit in shady location, preferably a northern exposure; and do not block airflow inside with blinds, curtains or furniture; or outside with shrubs, enclosures or other buildings.

#### Replacement Installation

- When replacing existing air conditioner with new unit, refer to Product Installation Guide on web to identify existing wall-sleeve manufacturer and size compatibility. If proper installation and slope are suspect, then correct installation of Frigidaire® Through-The-Wall 18" Sleeve Kit PN# EA108T recommended.
- Use of existing wall sleeve to mount new unit requires original sleeve be in sound structural condition with rear grille that attaches securely, or rear flange that serves as stop for unit.
- Preferable installation option, for increased efficiency and possibility
  of drafts reduced, requires existing rear grille (mounted to sleeve) be
  replaced with new unit's rear air-directional louvered grille (provided
  in accessory kit, shipped with unit). Non-preferable installation option
  of directly mounting rear louvered grille to unit can be considered,
  requiring grille be mounted to unit prior to sleeve installation.
- Existing decorative exterior grille may be left in place, provided that proper air-directional rear louvered grille is installed.
- For installation into larger existing sleeve, optional Trim Kit PN# EA120T available.

Note: For planning purposes only. Refer to Product Installation Guide on the web at frigidaire.com for detailed instructions.

#### **Optional Accessories**

- Through-The-Wall 18" Sleeve Kit (PN# EA108T).
- Trim Kit (for larger existing sleeve) (PN# EA120T).
- Architectural-Style Exterior Louvered Grille (PN# EA109T).



#### FRIGIDAIRE.