



USE & CARE GUIDE

Quincy 5pc Dining Set - Swivel Rock

Product Code: D71 M10204 KSN: 0-08795639-7 UPC Code: 095457152211

Date of Purchase: ____/ ___/

Thank you for your purchase

Thank you for your purchase!

We are pleased that you have chosen Sears for your outdoor furniture purchase. We hope that you enjoy the unmatched quality, comfort, and style of your new patio set. Every piece is meticulously considered all the way down to the smallest details, exclusively for you, by our world class design team. We know you have a choice when it comes to your patio furniture needs, so from our team to yours, thank you for letting us be a part of your outdoors.

Table of Contents

Table of Contents2
Safety Information3
Set Up Your Furniture Properly 3
Examine your furniture 3
Warranty3
What is Covered4
What is Not Covered4
Care and Maintenance4
Pre-Assembly5
Planning Assembly5
Hardware Included5
Observe weight Limits5
Package Contents6
Assembly Instructions7-9

SET UP YOUR FURNITURE PROPERLY

- □ Ensure that all parts are assembled properly and fully tightened as per the instructions.
- When placing in the desired location, ensure that all legs are resting on the same surface. You may adjust the legs levelers as required to ensure that the item stands in a rigid position.

EXAMINE YOUR FURNITURE

□ Examine occasionally to ensure that there are no loose parts. If loose parts are found, they must be retightened fully before additional use.

Warranty

1 YEAR WARRANTY FOR FRAME, RESIN WEAVE AND CUSHIONS WHAT IS COVERED

We warrant to the original purchaser for one year, from the date of purchase, that the frame, resin weave and cushions will be free from manufacturing defects. This warranty also covers peeling, crackling, blistering, discoloration, or fading for this one year period.

WHAT IS NOT COVERED

It remains the customer's responsibility for freight and packaging charges to and from our service center. This warranty does not cover commercial use, acts of nature, fire, freezing, and abusive use. Discoloration or fading of the finish or fabrics as a result of chemicals or spills is not covered. Glass tabletop breakage and corrosion or rusting of hardware are not covered. In addition, purchased parts are not covered under this warranty. Proof of purchase (dated register receipt) is required for warranty claims. We reserve the right to make substitutions with similar merchandise, if the model is no longer in production. Warranty is to the original purchaser and is not transferable. As some states do not allow exclusions or limitations on an implied warranty, the above exclusions and limitations may not apply. This warranty gives you specific rights, and you may also have other rights, which vary from state to state.

WARRANTY

This limited warranty is extended to the original purchaser and applies to defects in material and workmanship of your patio furniture, provided your furniture is maintained with care and used only for personal, residential purposes.

Resin wicker is warranted to be free from defects in material or workmanship for a period of one (1) year.

Warranty

Cushions are covered for a period of one (1) year against defects in material or workmanship.

Frames are warranted to be free from defects in material or workmanship for a period of one (1) year.

Exclusions: items used for commercial, contract, or other nonresidential purposes, or items damaged due to acts of nature, vandalism, misuse, or improper assembly is not covered. Discoloration and fading of the finish or fabrics as a result of chemicals or spills are not covered. Glass table top breakage and corrosion or rusting of hardware are not covered. If within the stated warranty period, this product is found to be defective in material or workmanship, the purchaser must contact the manufacturer's customer service department. The manufacturer, at its option, will repair or replace the defectives parts. Proof of purchase (date register receipt) is required for warranty claims. It remains the customer's responsibility to pay for freight and packing charges to and from the service center. Warranty is to the original purchaser and is nontransferable.

Any replacement of warranted items will be in the original style and color, or a similar style and color if the original is unavailable or has been discontinued. As some states do not allow exclusions or limitations on an implied warranty, the above exclusions and limitations may not apply. This warranty gives you specific rights, and you may also have other rights, which vary from state to state.

Care instructions: protecting furniture from the elements, when not in use is highly recommended. Wipe frame with a lightly damp cloth and dry completely, do not use bleach or solvents. Wash cushions with mild solution of soap and water, rinse thoroughly. Do not machine wash. Customer service 1-800-585-9969

Care and Maintenance

- Wash the frame with a mild solution of soap and water, rinse with clean water and dry thoroughly.
- Cushions may also be cleaned by hand with a mild solution of soap and water. Rinse the cushion cover thoroughly and allow to drip dry. The back cushion and pillow should be spot cleaned with a soft cloth. Do not machine wash or tumble dry as cushions may shrink. Do not use bleach or solvents on fabrics. Never use cleaners that contain acid or abrasive materials.
- Use and operation: To improve the lifespan of this furniture, cover when not use and store in a dry place in the off season.

PLANNING ASSEMBLY

To prevent damage, place all parts on a soft surface during assembly. Remove all protective caps before beginning assembly. It takes about 35 minutes for two person to complete all the assembly.

OBSERVE WEIGHT LIMITS

The recommended weight limits for the following products are listed below:

□ Swivel Chair: 250 lbs



HARDWARE INCLUDED

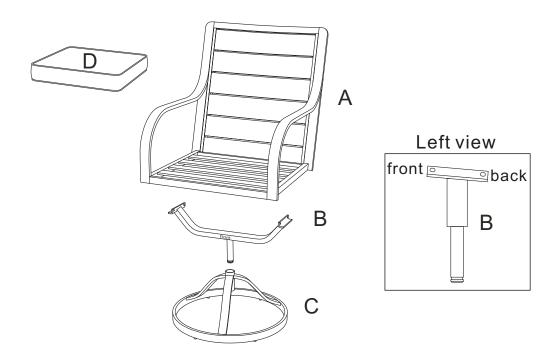


NOTED: Hardware not shown to actual size.



Part	Description	Size	QTY.
AA	BOLTS	(Ф6.35x16mm)	8
BB	WASHERS	(Φ 13mm)	8
СС	ALLEN WRENCH	(4mm)	1

Package Contents



PART	DESCRIPTION	QUANTITY
A	CHAIR FRAME	2
В	CHAIR SUPPORT	2
С	CHAIR BASE	2
D	CHAIR CUSHION	2



Safety Information

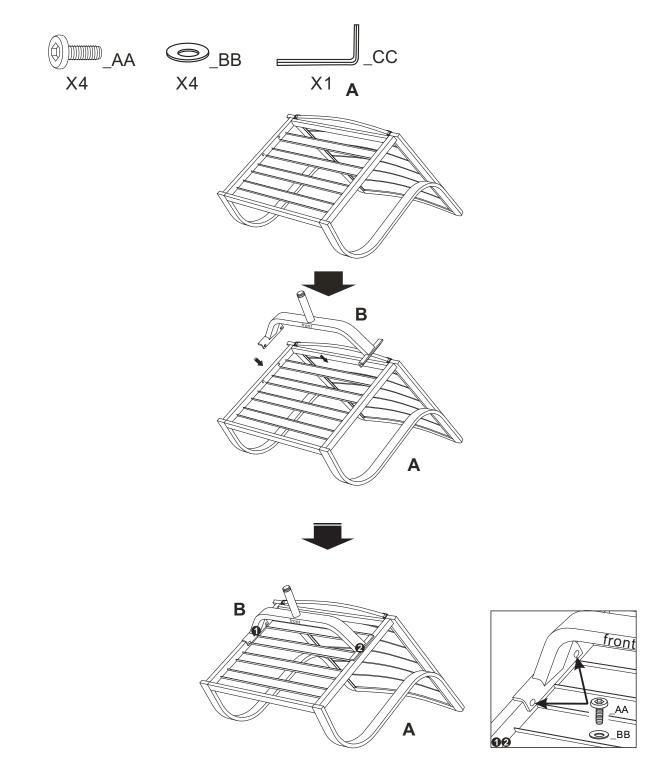


1. EVERY BOLT NEEDS TO BE USED WITH A WASHER.

2 .DO NOT FULLY TIGHTEN BOLTS UNTIL INDICATED IN STEP 1.

Attaching the chair support

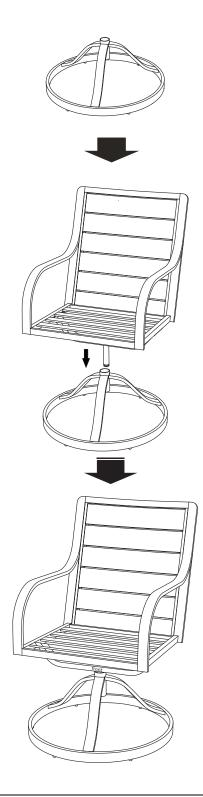
□ ATTACH THE CHAIR SUPPORT "B" TO THE CHAIR FRAME "A", FASTEN WITH FOUR BOLTS "AA" AND FOUR WASHERS "BB", USING THE ALLEN WRENCH "CC" FULLY TIGHTEN ALL THE BOLTS.



Assembly Instructions

2 Attaching the chair base

□ TURN THE CHAIR OVER TO UPRIGHT POSITION. YOU MAY INSERT CHAIR SUPPORT "B" INTO CENTER OF CHAIR BASE.

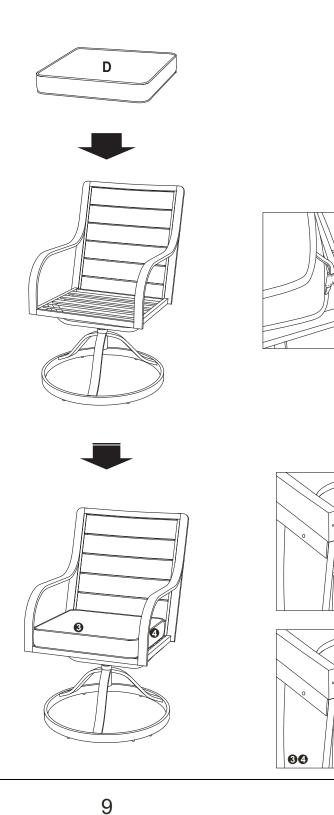


Assembly Instructions

3Attaching the cushion

□ ATTACH THE CHAIR CUSHION "D" BY SNAPPING THE STRAPS AROUND THE CHAIR SEAT BAR.

- □ REPEAT FOR THE OTHER CHAIR.
- □ THE CHAIRS ARE READY TO USE.



Customer Service





HOME OFFICE: 13033 Arctic Circle, Santa Fe Springs, CA 90670 FAX: (562)376-8364 CUSTOMER SERVICE HOT LINE: 1-800-585-9969 SERVICE HOURS: MONDAY - FRIDAY 8:30 AM - 4:30 PM (EST) E-MAIL: service@tsyservices.com



Please refer to part numbers when reordering

For questions or comments about product: Email: service@tsyservices.com or Call toll-free: 1-800-585-9969

Made in / Hech en CHINA Distributed by Sears, Roebuck and Co., Hoffman Estates, IL 60179

See our extensive assortment of outdoor living products on-line at www.sears.com and www.kmart.com