FRIGIDAIRE.

Freestanding Ranges

FFEF3051T S/W/B



Signature Features

Quick Boil

Get meals on the table faster with our 3,000W element — water boils faster than the traditional setting.

Extra-Large Window

Check on the status of your dish without having to open the oven door.

SpaceWise® Expandable Elements

Flexible elements expand to meet your cooking needs — big or small.

Store-More™ Storage Drawer

With the Store-More™ Storage Drawer, you will have extra space to store your cookware.

30" Electric

Product Dimensions

 Height (Max.)
 46-5/8"

 Width
 29-7/8"

 Depth (Including Handle)
 28-1/2"

More Easy-To-Use Features

Built with American PrideDesigned, engineered and assembled in the U.S.A.

Electronic Kitchen Timer Times up to 12 hours.

Attractive Stainless Steel Exterior¹

Available in:



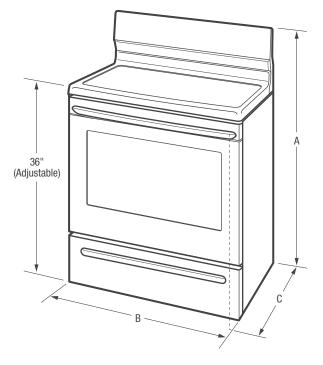
| Elements | Size | Watts |
|-------------|---------------------|-----------------|
| Right Front | 6"/9" Expandable | 1,400/ 3,000 |
| Right Rear | 6" | 1,200 |
| Left Front | 9" | 3,000 |
| Left Rear | 6" | 1,200 |

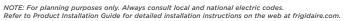
¹Select model only.

Freestanding Ranges

FFEF3051T S/W/B **30" Electric**

| Features | | |
|---|---|--|
| Oven Control/Timing System | Ready-Select® Controls | |
| Surface Type | Black Ceramic Glass (S), Color-Coordinated Porcelai (W/B) | |
| Window | Extra-Large | |
| Exterior Door Finish | Stainless Steel (S), Color-Coordinated (W/B) | |
| Handle Design | Stainless Steel (S), Color-Coordinated (W/B) | |
| Exterior Finish (Side Panels) | Black (S), Color-Coordinated (W/B) | |
| Convection System | | |
| Oven Cleaning System | Manual Clean | |
| Drawer Functionality | Storage | |
| Oven Controls | | |
| Bake | Yes | |
| Broil | Variable (High/Low) | |
| Add-a-Minute | | |
| Delay Start | | |
| Self-Clean | | |
| Quick Clean Option | | |
| Delay Clean | | |
| Kitchen Timer | Yes | |
| Timed Cook Option | | |
| Auto Oven Shut-Off | | |
| Cooktop Features | | |
| Right Front Element (Watts) | SpaceWise® Expandable 6"/9" - 1,400/3,000 | |
| Right Rear Element (Watts) | 6" - 1,200 | |
| Left Front Element (Watts) | 9" - 3,000 | |
| Left Rear Element (Watts) | 6" - 1,200 | |
| Center Element (Watts) | | |
| Hot Surface Indicator Light | Yes | |
| Element "On" Indicator Light | Yes | |
| Coil Cooktop/Drip Bowls | | |
| Oven Features | | |
| Capacity (Cu.Ft.) | 4.9 | |
| Oven Light | 1 | |
| Hidden Bake Element | | |
| Rack Configuration | 2 Standard | |
| Baking System | Even Baking Technology | |
| Broiling System | Vari-Broil™ Hi/Lo | |
| Bake Element/Broil Element (Watts) | 2,600/3,000 | |
| Specifications | | |
| Oven Interior (H x W x D) | 19-3/4" x 23" x 18-3/4" | |
| Power Supply Connection Location | Middle Bottom Rear | |
| Voltage Rating | 240V/208V/60Hz | |
| Connected Load (kW Rating) @ 240/208 Volts | 12.5/9.5 | |
| Minimum Circuit Required (Amps) | 40 | |
| | | |







| Product Dimensions | |
|----------------------------|---------|
| A - Height (Max.) | 46-5/8" |
| B-Width | 29-7/8" |
| C-Depth (Including Handle) | 28-1/2" |
| Depth with Door Open 90° | 45" |

| Cabinet Cutout Dimensions | |
|---------------------------|-----|
| Height (Standard) | 36" |
| Width (Min.) | 30" |
| Depth (Min.) | 24" |

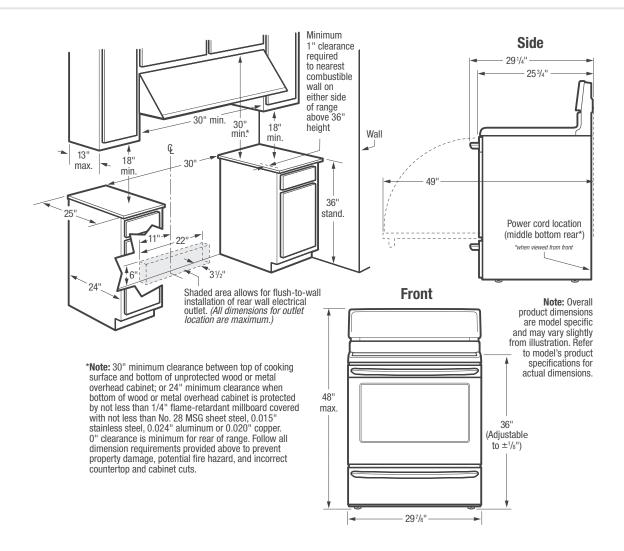
Accessories information available on the web at frigidaire.com

Shipping Weight (Approx.)

165 Lbs.

Freestanding Ranges

FFEF3051T S/W/B 30" Electric



Freestanding Range Specifications

- Product Shipping Weight (approx.) 165 Lbs.
- Single phase 3- or 4-wire cable, 120/240 or 120/208 Volt, 60 Hertz, fused on both sides of line with ground.
- Connected Load (kW Rating) @ 240/208 Volts = 12.5/9.5kW
- Recommended Circuit Breaker 40 Amps
- · Always consult local and national electric codes.
- Make sure wall coverings around range can withstand heat generated by range.
- · Floor beneath range MUST be solid and level.
- Overhead cabinetry should not exceed a 13" maximum depth.
- Absolute minimum horizontal distance between overhead cabinets installed to either side of appliance must be no less than maximum width of appliance.
- Range can be installed flush to wall with 0" minimum rear clearance.
- Minimum 1" clearance required from edge of rangetop to nearest combustible wall on either side of range above 36" height.

- Allow 30" minimum clearance between top of cooking surface and bottom of unprotected wood or metal overhead cabinet; or 24" minimum clearance when bottom of wood or metal overhead cabinet is protected by not less than 1/4" flame retardant millboard covered with not less than No. 28 MSG sheet steel, 0.015" stainless steel, 0.024" aluminum or 0.020" copper.
- To reduce risk of fire when using overhead cabinetry, install range hood that projects horizontally a recommended minimum of 5" beyond bottom of cabinets.
- Follow all dimension requirements provided to prevent property damage, potential fire hazard, and incorrect countertop and cabinet cuts.

Note: For planning purposes only. Refer to Product Installation Guide on the web at frigidaire.com for detailed instructions.

