FRIGIDAIRE.

FFGW2426U S/W/B

AVAILABLE COLORS







SINGLE WALL OVEN 24" GAS

PRODUCT DIMENSIONS

Height	38-7/16"
Width	23-7/8"
Depth	25-3/8"

MORE EASY-TO-USE FEATURES

Built with American Pride Designed, engineered and assembled in the U.S.A.

CERTIFICATIONS

A.D.A. - Compliant

ADA When properly installed, this model is A.D.A.-qualified based on the United States Access Board's A.D.A./A.B.A. Accessibility Guidelines and the Department of Justice's 2010 A.D.A. Standards for Accessible Design.

SIGNATURE FEATURES

Quick Clean

Easy-to-Use

Quickly clean your oven in 2 hours with our quick self-clean cycle.

between two heat levels.

Temperature Control

Allows you to choose

Vari-Broil™

Easily select options or control cooking temperature with our easy-to-use controls.

Ready-Select® Controls

Oven Rack Handles Oven racks are designed

with space for you to easily pull out the racks, even when wearing an oven mitt.



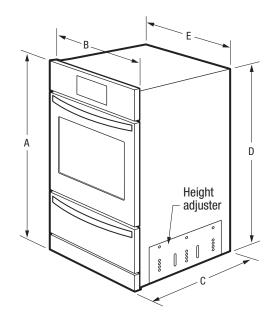
FEATURES

Oven Control / Timing System	Ready-Select®
Window	Large
Exterior Door Finish	Stainless Steel (S), Color-Coordinated (W/B)
Handle Design	Stainless Steel (S), Color-Coordinated (W/B)
Oven Cleaning System	Self Clean
Drawer Functionality	Storage
OVEN CONTROLS	
Bake / Broil	Yes / Variable (Hi - Lo)
Delay Start	Yes
Self-Clean	2, 3 Hours
Delay Clean	Yes
Kitchen Timer	Yes
Timed Cook Option	Yes
Control Lock	Yes
Oven Lock-Out	Yes
OVEN FEATURES	
Capacity (Cu. Ft.)	3.3
Oven Light	1 Halogen
Rack Configuration	2 Light Nickel Flat Racks
Broiling System	Vari-Broil™ (Hi - Lo)
Bake (BTU) / Broil Element (W)	14,000 / 1,000
CERTIFICATIONS	
A.D.A. Compliant ¹	Yes
OPTIONAL ACCESSORIES	
LP Gas Conversion Kit	Included
SPECIFICATIONS	
Oven Interior (H x W x D)	17" x 17-3/4" x 18-3/4"
Power Supply Connection Location	Right Bottom Rear
Gas Supply Connection Location	Right Bottom Rear
Voltage Rating	120V / 60Hz
Connected Load (kW Rating) @ 120 Volts²	.60
Amps @ 120 Volts	5
Minimum Circuit Required (Amps)	15
Shipping Weight (Approx.)	164 Lbs.

When properly installed, this model is A.D.A.-qualified based on the United States Access Board's A.D.A./A.B.A. Accessibility Guidelines and the Department of Justice's 2010 A.D.A. Standards for Accessible Design.

PRODUCT DIMENSIONS

A-Height	38-7/16"	
B-Width	23-7/8"	
C-Depth	25-3/8"	
D-Wrapper Height	37-3/8"	
E-Wrapper Width	21-11/16"	
Depth with Door Open 90°	46-5/8"	
CUTOUT DIMENSIONS		
COTOOT BITTERIORIO		
Height (Min.)	37-1/2"	
	37-1/2" 38"	
Height (Min.)		
Height (Min.) Height (Max.)	38"	
Height (Min.) Height (Max.) Width (Min.)	38"	





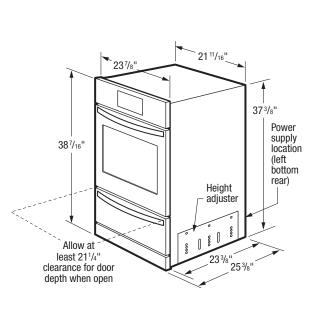
Note: For planning purposes only. Always consult local and national electric, gas and plumbing codes.

Refer to Product Installation Guide for detailed installation instructions on the web at frigidaire.com.

Specifications subject to change. Accessories information available on the web at frigidaire.com

²For use on adequately wired 120V, dedicated circuit having 2-wire service with a separate ground wire. Appliance must be grounded for safe operation.

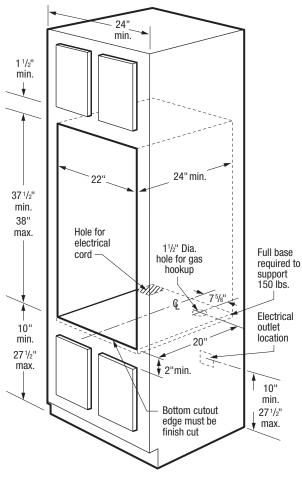




Alternate Installation

Oven can also be installed into an existing two-cavity oven cutout opening measuring 42 $\frac{1}{6}$ " H x 22 $\frac{1}{2}$ " W. To accommodate opening for smaller oven, filler strips need to be installed vertically on each side of opening along with two standard 2 x 4s (22" minimum length), installed upright on each side beneath oven's side rails, flush with cabinet front. Two height adjusters, located on bottom sides of oven wrapper, must also be lowered to raise oven by 1". Oven's bottom trim will then overlap cabinet face $\frac{1}{4}$ " min. to hide opening at bottom.

To accommodate existing $37\,^{1}\!\!/_{2}$ " to 39" cutout height, oven's height adjusters can be lowered to raise oven by 1" in addition to bottom trim's $^{1}\!\!/_{2}$ " overhang allowing for a $1\,^{1}\!\!/_{2}$ " total height adjustment.



INSTALLATION SPECIFICATIONS

- Product Shipping Weight (approx.) 164 Lbs
- Voltage Rating 120V/60 Hz/15 Amps
- Connected Load (kW Rating) @ 120 Volts = .60 kW
 (For use on adequately wired 120V, dedicated circuit having 2-wire service with a separate ground wire. Appliance must be grounded for safe operation.)
- Amps @ 120V = 5 Amps
- · Always consult local and national electric and gas codes.
- Oven ships with 3/4" factory regulator.
- LP Gas convertible.
- Do not obstruct flow of combustion air at oven vent nor around base or beneath lower front panel of appliance. Oven requires fresh air for proper burger combustion
- Oven vent location should be a minimum 36" height above floor.
- Minimum 21-1/4" clearance for oven door depth when open.
- Full oven base of solid plywood or similar material required, capable of supporting 150 Lbs.
- · Base must be level and cabinet front must be square.
- Single Wall Oven is NOT approved to be used in side-by-side installation.
- Single Wall Oven is NOT approved to be used alone in under-counter installation or in combination with any Frigidaire® Warmer Drawer or Built-In Microwave Oven.

ALTERNATE INSTALLATIONS

- Oven can also be installed into an existing two-cavity oven cutout opening measuring 42-1/8" H x 22-1/2" W. To accommodate opening for smaller oven, filler strips need to be installed vertically on each side of opening along with two standard 2 x 4s (22" minimum length), installed upright on each side beneath oven's side rails, flush with cabinet front. Two height adjusters, located on bottom sides of oven wrapper, must also be lowered to raise oven by 1". Oven's bottom trim will then overlap cabinet face 1/4" minimum to hide opening at bottom.
- To accommodate existing 37-1/2" to 39" cutout height, oven's height adjusters must be lowered to raise oven by 1" in addition to bottom trim's 1/2" overhang allowing for a 1-1/2" total height adjustment.



Note: For planning purposes only. Always consult local and national electric, gas and plumbing codes.

Refer to Product Installation Guide for detailed installation instructions on the web at frigidaire.com.

Specifications subject to change. Accessories information available on the web at frigidaire.com