DVE45R6300V

SAMSUNG

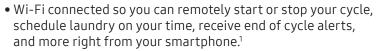
Samsung Smart Front Load Electric Dryer with Steam Sanitize+

7.5 cu. ft. Capacity DOE



Signature Features

Bixby Enabled 🛜



Steam Sanitize+

• The Steam Sanitize+ cycle removes 99.9% of germs and bacteria, over 95% of pollen, and kills 100% of dust mites². Multi-Steam Technology steams away wrinkles, odors, and static.

Sensor Dry

• Automatically optimizes the time and temperature of your drying cycle to protect your clothes from heat damage, while avoiding excess energy use.

Available Colors



Fingerprint Resistant Black Stainless Steel (shown)



Champagne



White



Bixby Enabled 🛜



Steam Sanitize+

Features

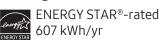
- Bixby Enabled 🛜
- Steam Sanitize+
- Sensor Dry
- Vent Sensor
- Interior Drum Light
- 12 Preset Drying Cycles
- •10 Additional Drying Options
- 5 Temperature Levels
- 4-Way Venting
- Dual Heaters
- Reversible Crystal Blue Door
- LED Display: Ice Blue

Convenience

- Child Lock
- Lint Filter Indicator



Rating



¹The Samsung SmartThings application is required and is available on Android and iOS devices. A Wi-Fi connection is required. User will be solely responsible for any consequence(s) that may result, including but not limited to any damage or harm caused by incorrect information provided by the user. Only monitoring is allowed for Gas dryer for safety reasons.

²Based on internal testing and independently verified by Intertek. Individual results may vary.

³ ADA Compliant when using a Samsung 27" wide riser (WE272NV or WE272NW).

DVE45R6300V

SAMSUNG

Samsung Smart Front Load Electric Dryer with Steam Sanitize+

7.5 cu. ft. Capacity DOE

Installation Specifications

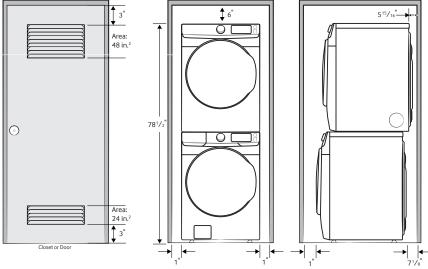
If the washer and dryer are installed together or the dryer alone, the closet front must have two unobstructed air openings for a combined minimum total area of 72-inch² (see stacked build below). Your washer alone does not require a specific air opening.

1. Alcove or closet installation

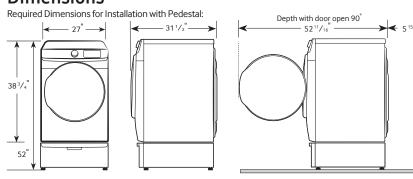
Minimum Clearance for Closet and Alcove Installations:

Recessed Area Side View Confined 1" 311/2" 515/4."

2. With stacked washer and dryer



Dimensions



4-Way Venting

12 Preset Drying Cycles:

Refresh, Steam Sanitize+, Normal, Heavy Duty, Permanent Press, Active Wear, Bedding, Delicates, Time Dry, Air Fluff, Quick Dry, Downloaded

10 Additional Drying Options:

Damp Alert, Wrinkle Prevent, Smart Control, Adjust Time (Up), Adjust Time (Down), Eco Dry, Drum Light, Child Lock, Smart Care, Alarm Off

5 Temperature Levels:

High, Medium High, Medium, Medium Low, Low

5 Dry Levels:

More Dry, Normal-More Dry, Normal Dry, Normal-Less Dry, Less Dry

Warranty

One (1) Year Parts and Labor

Product Dimensions & Weight (WxHxD)

Dimensions: 27" x $38^{3}/_{4}$ " x $31^{1}/_{2}$ "

Weight: 123 lbs

Shipping Dimensions & Weight (WxHxD)

Dimensions: $29^{3}/_{8}$ " x $42^{9}/_{16}$ " x $33^{1}/_{2}$ "

Weight: 130 lbs

Electric Fingerprint Resistant Black Stainless Steel Champagne White	Model #	UPC Code
	DVE45R6300V	887276300467
	DVE45R6300C DVE45R6300W	887276331638 887276300474
Gas Fingerprint Resistant	DVG45R6300V	887276300504
Black Stainless Steel		
Champagne White	DVG45R6300C DVG45R6300W	887276331645 887276300511
Matching Washer		
Fingerprint Resistant Black Stainless Steel	WF45R6300AV	887276299488
Champagne White	WF45R6300AC WF45R6300AW	887276331461 887276299495
Pedestal		
Fingerprint Resistant Black Stainless Steel	WE402NV	887276310145
Champagne White	WE402NC WE402NW	887276310121 887276310152
Accessories Stacking Kit Vent Kit	SKK-8K DV-2A	887276344034 887276146416

^{*}Required spacing (External exhaust elbow may require additional space.)