# WA45T3400AV

# SAMSUNG

# Samsung 4.5 cu. ft. Capacity Top Load Washer with Active WaterJet



## **Signature Features**

### Large 4.5 cu. ft. Capacity

• Fewer loads, less time in the laundry room, and more time doing the things you love.

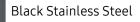
#### Active WaterJet

• Built-in water faucet lets you easily pretreat heavily soiled and stained clothes with a press of a button.

#### Vibration Reduction Technology+

• Reduces noise and vibration for extra quiet washing.

## Available Color





Large 4.5 cu. ft. Capacity



Active WaterJet

## Features

- Large 4.5 cu. ft. Capacity
- Active WaterJet
- Vibration Reduction Technology+
- Self Clean
- Smart Care\*
- Diamond Drum Interior
- Soft-Close Lid
- 700 RPM Maximum Spin Speed
- AC Motor
- 10 Preset Washing Cycles
- 6 Additional Washing Options
- 5 Temperature Levels
- LED Display: Ice Blue

### Convenience

- Child Lock
- Dispenser Trays: Main Wash, Softener, Bleach

## Rating

IMEF = 1.57 IWF = 6.5 240 kWh/yr

## **Electrical Requirements:**

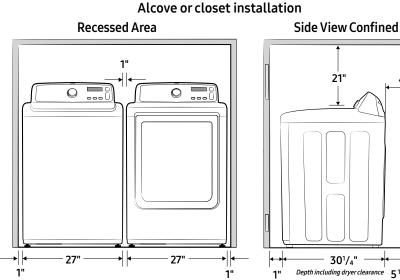
120V / 60Hz 15 Amps

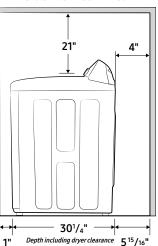
# WA45T3400AV

# SAMSUNG

# Samsung 4.5 cu. ft. Capacity Top Load Washer with Active WaterJet

# **Installation Specifications**





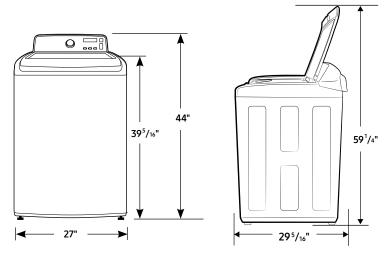
Minimum clearances for closets and alcoves:

Sides - 1" Top – 21" Rear - 515/16" Closet Front - 1"

If both the washer and a dryer are installed in the same location, the front of the alcove or closet must have two unobstructed air openings for a combined minimum total area of 72-inch<sup>2</sup>. This clearance requirement is applicable for washers only.

For dryer's clearance requirement, see the dryer's user manual.

# **Dimensions**



### 10 Preset Washing Cycles:

Normal, Bedding/Waterproof, Heavy Duty, Permanent Press, Delicates, Quick Wash, Self Clean, Rinse and Spin, Spin Only, Deep Wash

### 6 Additional Washing Options:

Delay End, Presoak, Extra Rinse, Sound On/Off, Child Lock, Smart Care

### **5** Temperature Levels:

Hot, Warm, Eco Warm, Cool, Cold

**3 Soil Levels:** Heavy, Normal, Light

**Dispenser Trays:** Main Wash, Softener, Bleach

### Warranty

One (1) Year Parts and Labor Three (3) Years Stainless Steel Tub (Part Only) Five (5) Years AC Motor (Part Only)

### Product Dimensions & Weight (WxHxD)

Dimensions: 27" x 44" x 29<sup>5</sup>/<sub>16</sub>" Weight: 134.5 lbs

### Shipping Dimensions & Weight (WxHxD)

Dimensions: 29<sup>9</sup>/<sub>16</sub>" x 46<sup>9</sup>/<sub>16</sub>" x 31" Weight: 145.5 lbs

Color	Model #	UPC Code
Black Stainless Steel	WA45T3400AV	887276433431

### Matching Dryer (Electric/Gas)

Black Stainless Steel	DVE45T3400V	887276430614
Black Stainless Steel	DVG45T3400V	887276430621

Actual color may vary. Design, specifications, and color availability are subject to change without notice. Non-metric weights and measurements are approximate.

©2020 Samsung Electronics America, Inc. 85 Challenger Road, Ridgefield Park, NJ 07660. Tel: 800-SAMSUNG. samsung.com. Samsung is a registered trademark of Samsung Electronics Co. Ltd.