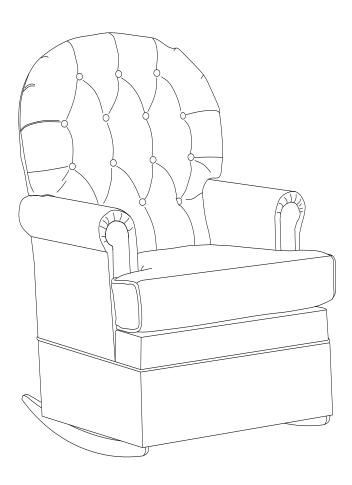
# INSTRUCTION MANUAL



# ROCKER



### Model No:

DA6753-GR (Gray) DA6753-T (Taupe) DA6753-BR (Brown)

### **UPC CODE:**

0-65857-16818-1 (Gray) 0-65857-16819-8 (Taupe) 0-65857-16820-4 (Brown)

### NOTE:

THIS INSTRUCTION BOOKLET CONTAINS <u>IMPORTANT</u> SAFETY INFORMATION. PLEASE READ AND KEEP FOR FUTURE REFERENCE.

Lot number: (TAKEN FROM CARTON)

Date of purchase:

\_\_\_\_\_/ \_\_\_\_\_/ \_\_\_\_\_

#### DO NOT RETURN PRODUCT TO THE STORE.

If a part is missing or damaged, contact our customer service department. We will replace the part **FREE** of charge.



Tel #: 1-800-295-1980 E-Mail: das@dorel.com Fax #: 514-353-7819

### **CUSTOMER SERVICE**

If you are missing parts or have any questions about this product, contact our customer service representative first!

#### **CALL 1-800-295-1980**

You can also order parts by writing to the address listed below. Please include the product model number, color and a detailed description of the part.

Customer Service Department No. 413 12345 Albert-Hudon Boulevard, Suite 100 Montreal, Quebec Canada H1G 3L1 E-MAIL: das@dorel.com

# NOTES

- \* Ensure all parts and components are present before beginning assembly.
- \* Assemble on a clean, smooth surface to prevent damage to product finish.
- \* **DO NOT** use power tools.
- \* CAUTION: Adult assembly required.
- \* Assembly and handling will require two people.
- \* Estimated assembly time: 8 minutes.

### CARE AND CLEANING

Dust regularly with a soft, dry cloth to prevent soil build up. Keep away from heat to avoid glazing, melting or scorching.Use a professional cleaning service to clean the fabric.

### MAINTENANCE

Check bolts/screws periodically and tighten them if necessary.

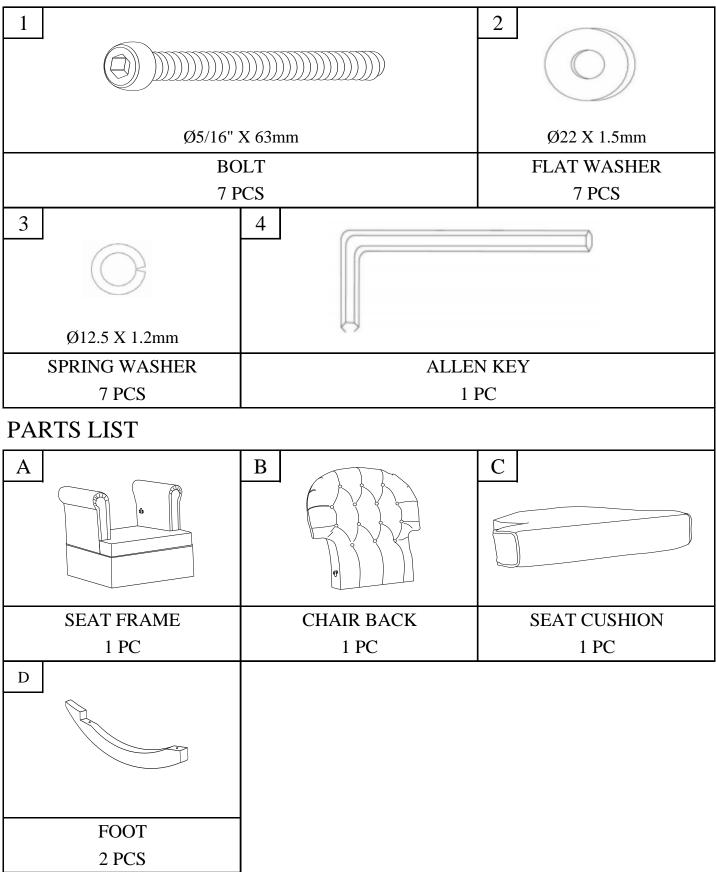
### LIMITED WARRANTY

Dorel Asia warrants its product to be free from defects in material and workmanship and agrees to remedy any such defect. This warranty covers 1 year from the date of original purchase. This warranty is valid only upon presentation of proof of purchase. This is solely limited to the repair or replacement of defective furniture components and no assembly labor is included. This warranty does not apply to any product which has been improperly assembled, subjected to misuse or abuse or which has been altered or repaired in any way. Any wearing, tearing or fading of the fabric is not covered under the warranty. This warranty gives you specific legal rights and you may also have other rights which vary from State to State.



WARNING: Should this product become damaged, and/or components are broken or missing, DO NOT USE.

### HARDWARE LIST

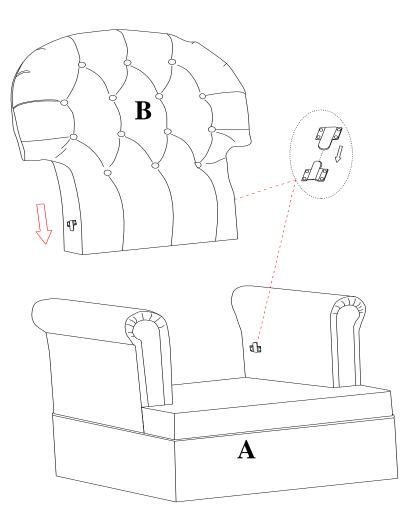


#### **STEP 1:**

Place all parts on a clean and smooth surface.

Attach chair back (B) to seat frame (A) by inserting the metal brackets on chair back (B) into the metal glides on left and right arms of seat frame (A).

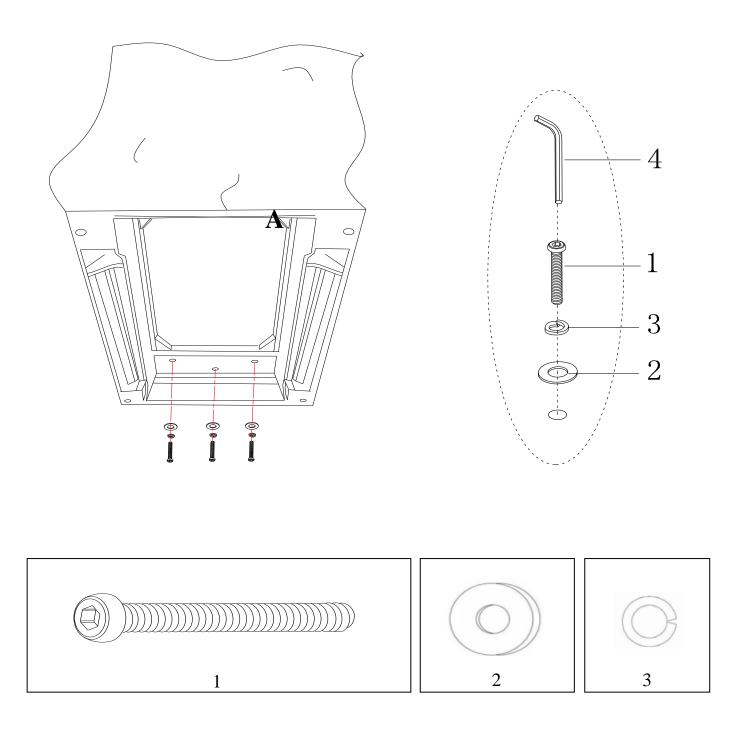
Push the chair back (B) with a downward force to secure it into place.



#### **STEP 2:**

Secure chair back (B) to seat frame (A) with flat washers (2), spring washers (3) and bolts (1). Use Allen key (4) to tighten the bolts.

Place the fabric lining back into place.

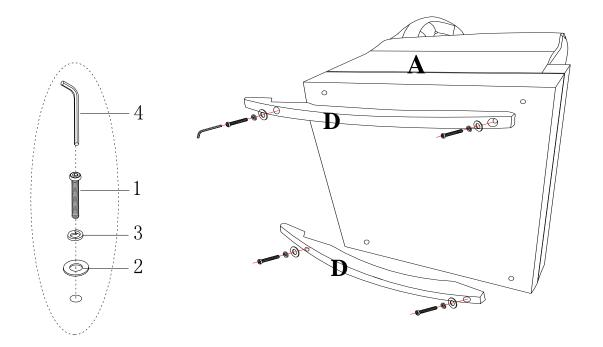


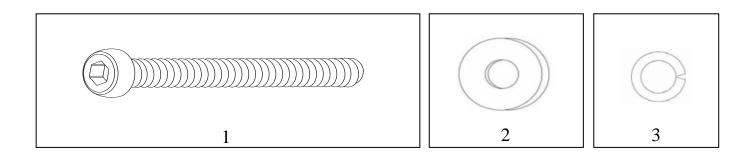
#### **STEP 3:**

Attach feet (D) to seat frame (A) with spring washers (3), flat washers (2) and bolts (1).

Use Allen key (4) to tighten the bolts.

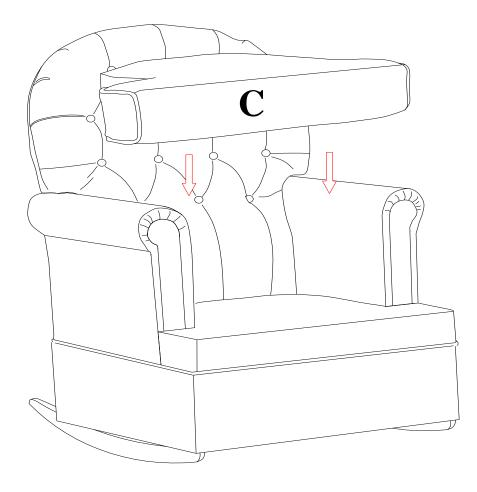
Turn the rocker upright.





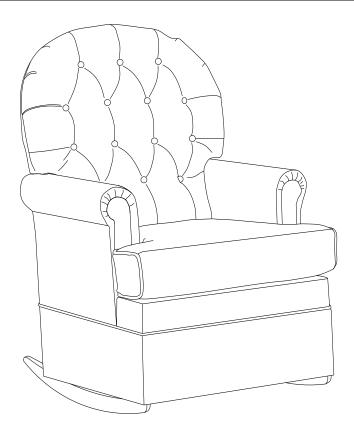
#### **STEP 4:**

Place seat cushion (C) on the rocker.



• CAUTION: This unit is intended for use only with the products and/or maximum weights indicated. Use with other products and/or products heavier than the maximum weights indicated may result in instability or cause possible injury.

Dust regularly with a soft, dry cloth to prevent soil build up. Keep away from heat to avoid glazing, melting or scorching.Use a professional cleaning service to clean the fabric.



Intended Maximum Weight = 225 lbs

Congratulations! You've finished assembling your rocker.

DO NOT RETURN PRODUCT TO THE STORE.

If a part is missing or damaged, contact our customer service department. We will replace the part **FREE** of charge.



Tel #: 1-800-295-1980 E-Mail: das@dorel.com Fax #: 514-353-7819

# **Customer Service**

#### PLEASE DO NOT RETURN THIS PRODUCT TO THE STORE

PLEASE CONTACT CUSTOMER SERVICE REPRESENTATIVES AT THE FOLLOWING NUMBERS SHOULD THERE BE ANY MISSING OR DEFECTIVE PART(S).

Service Fax Number 514-353-7819	mail: das@dorel.com
Part(s) description and quantity (Please be sure to list model numbe	r or SKN number):

Customer Service Representative Mailing Address:

Customer Service Department No. 413, 12345 Albert-Hudon Boulevard, Suite 100, Montreal, QC, Canada, H1G 3L1